Good Oil Conference

5 September 2007

Production and Exploration - Onshore Thailand



Carnarvon Petroleum Limited



This presentation contains references to assumptions, representations, estimates, budgets and forecast outcomes that are uncertain by the nature of the business and no assurance can be given by Carnarvon Petroleum Ltd. that its expectations, estimates, budgets and forecast outcomes will be achieved. Actual results may vary materially from those expressed herein.

KEY ASSETS

THAILAND

- Net 40% interest in Phetchabun Basin
 - 2 Large Onshore Exploration Concessions
 - 8,000 square kms total area

4 Producing Oil Fields

- Wichian Buri
- Si Thep
- Na Sanun East (POE-9 2006 new discovery)
- Na Sanun (NS-1 1994 failure; NS-4 2007 success)

Significant Oil Reserves

- 3 mmbbls (2P) net to CVN as at Dec 2006 Wichian Buri field + minor amt for POE-9
- Does not include new Na Sanun or majority of Na Sanun East fields together producing at around 1000 bopd
- Significant potential for reserves upside
- Independent Carnarvon reserves assessment in progress

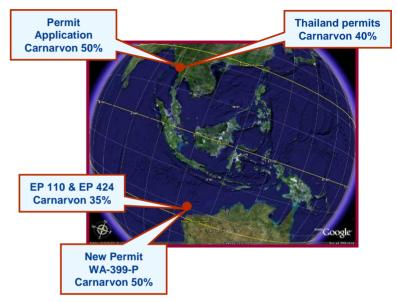
Increasing Production

- Since start of drilling in 2006 gross production increased from 50 bopd to current ~1400 bopd
- Up to 37 wells planned for 2007/2008 6 drilled so far 2 drilling now

AUSTRALIA

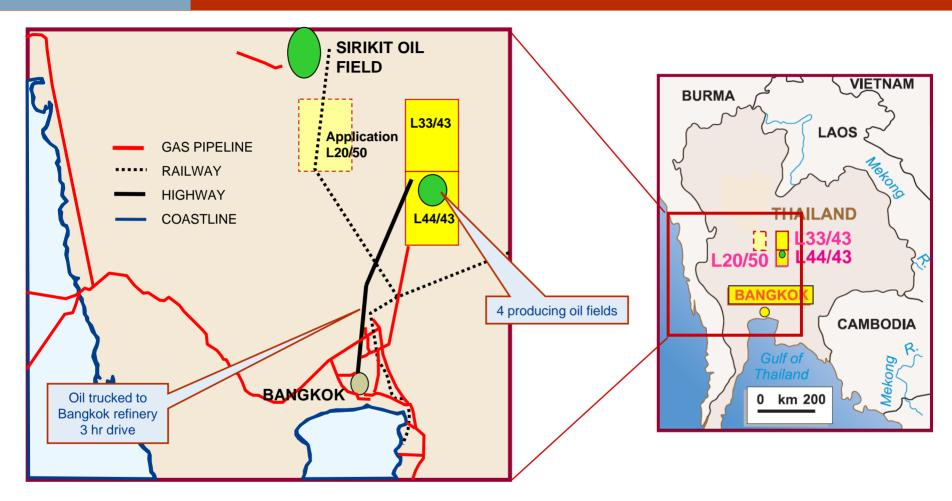
3 Exploration concessions in Carnarvon Basin

- Baniyas Prospect in EP 424 ~ 20 mmbbls gross potential with good seismic coverage CVN 35%
- Black Tom Prospect in WA-399-P ~ 48 mmbbls gross potential CVN 50%





LOCATION - THAILAND PERMITS



Supportive Government and favourable fiscal regime - Thailand needs oil discoveries 5% Royalty & 50% Company tax



STRUCTURE AND MANAGEMENT

Capital Structure	
Shares on issue (ASX : CVN)	657.5 million
Options on issue (7 & 10c)	25 million
Market Capitalisation: (fully diluted)	\$116 million
Cash on hand (30 June 2007)	\$8.9 million

<u>Shareholders</u>	
Directors & Management	10%
Institutions	14%
Top 20 holding	28%

Chairman Peter Leonhardt

CEO Ted Jacobson

Company Secretary Bob Anderson

Non Exec Directors Neil Fearis & Ken Judge

Technical:

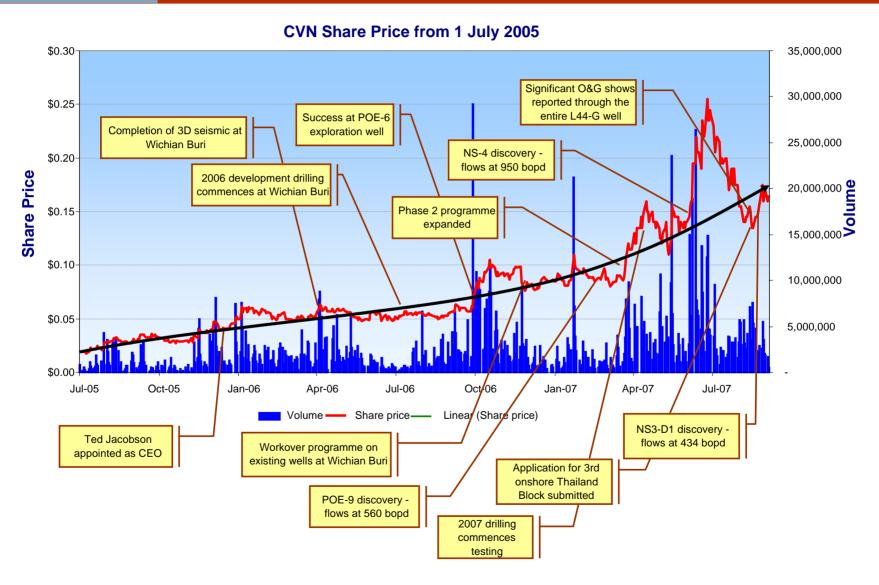
- Technical managers
 - Ted Jacobson Geophysics
 - Ian McClure Geology
 - Tara Reilly Geology + Geophysics
 - Philip Huizenga Engineering

Good people are a company's major asset

Carnarvon is assembling an exemplary team



SHARE PRICE PERFORMANCE



Share price re-rating as milestones are achieved



CARNARVON PETROLEUM

OPERATIONAL REVIEW





2006 PROGRAMME Phase 1: POE Wells

Phase 1 Drilling July 2006 - Dec 2006

Clastics

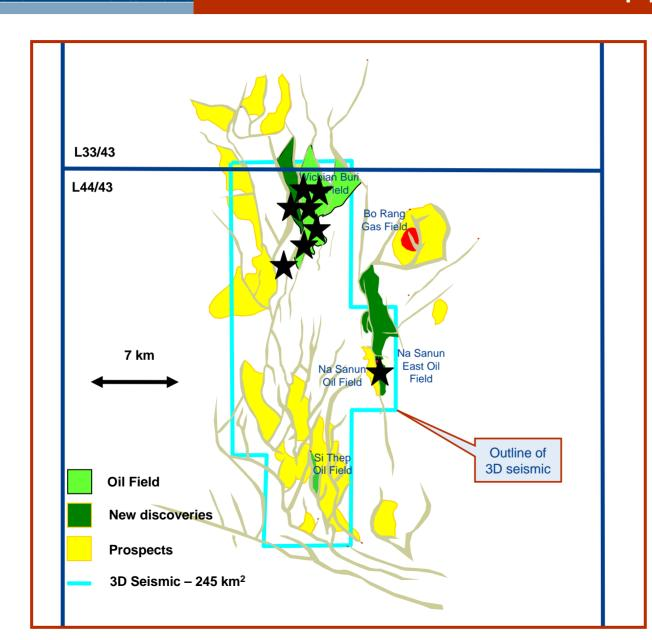
- POE-2: Producing at 30 bopd
- POE-1: P & A Fish in hole
- POE-8: Shut-in Low rate
- POE-6: Producing at 35 bopd
- POE-3: Producing at 50 bopd
- POE-5: Producing at 100 bopd
- POE-7: Dry Hole
- POE-1RD: Shut-in Low rate

Volcanics

 POE-9: Producing at >300 bopd on choke from 1 of 4 intervals (peak production at 560 bopd)

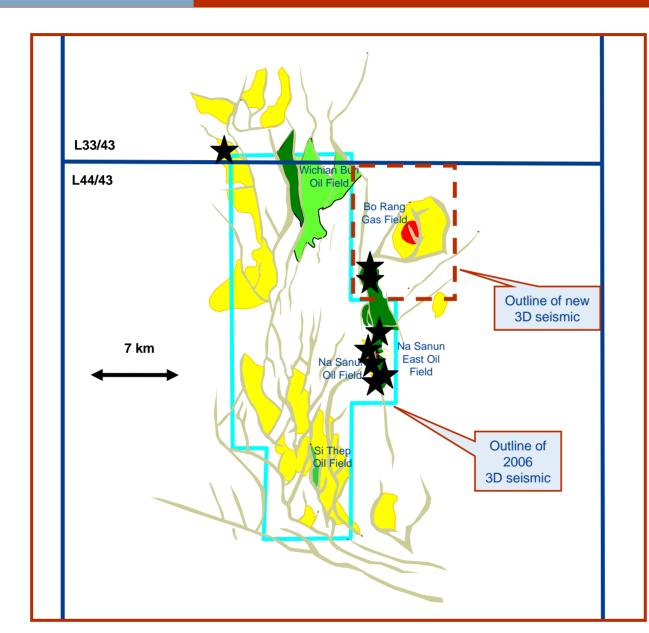
Highlights

- New discovery at POE-9 fractured volcanic play
- POE-6 extension to Wichian Buri
- Production from 4 levels "F"
 "G" and "H" sandstones and fractured volcanics





2007/8 PROGRAMME Phase 2: Appraisal



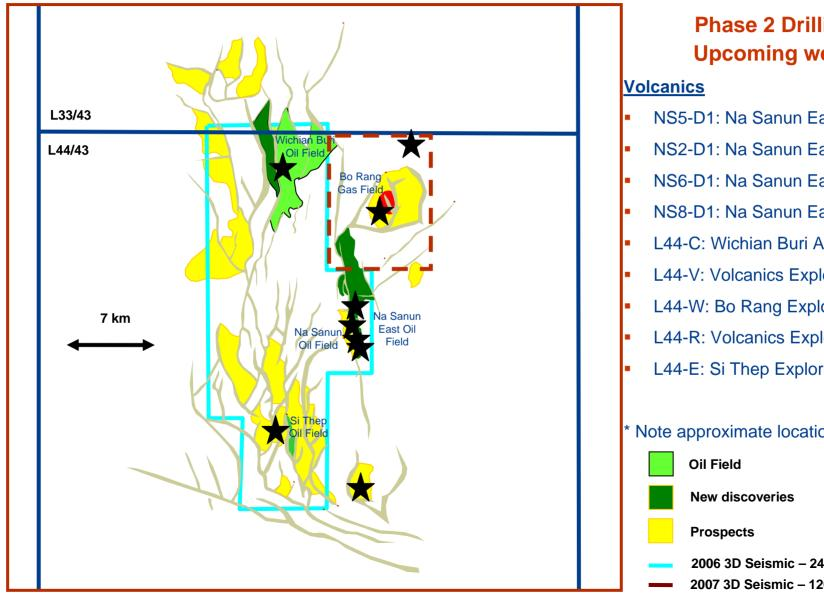
Phase 2 Drilling Commenced April 2007 Currently Ongoing

Volcanics

- L33-D: Well test failed
- NS-3: Shut-in Low rate
- NS-4: Producing at ~300 bopd on choke from 1 of 4 intervals (peak production at 950 bopd)
- NS-1RD: Shut-in Low rate
- NS-3D1: Testing at <u>434 bopd</u>
- L44-G: Testing in 2 weeks
- L44G-D1: Drilling at 610 m
- L44-H: Drilling / cutting core at 840 m
 - Oil Field
 - New discoveries
- Prospects
- 2006 3D Seismic 245 km²
- 2007 3D Seismic 120 km²



2007/8 PROGRAMME Forward programme



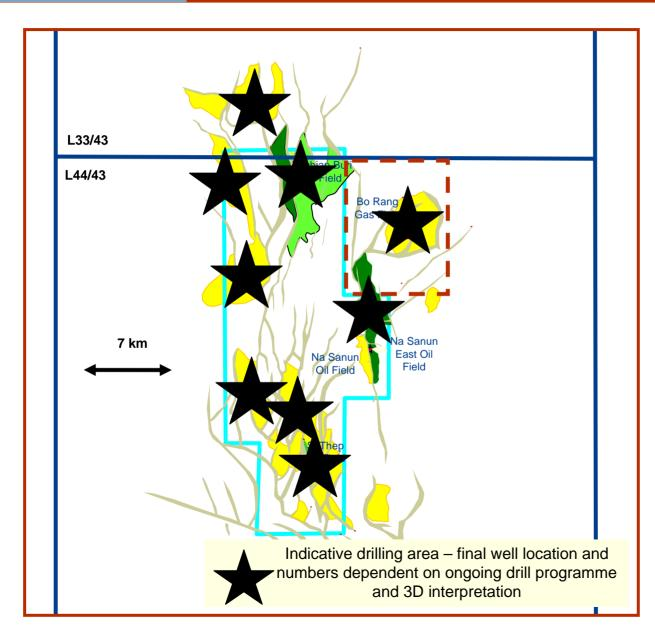
Phase 2 Drilling Upcoming wells

- NS5-D1: Na Sanun East Appraisal
- NS2-D1: Na Sanun East Appraisal
- NS6-D1: Na Sanun East Appraisal
- NS8-D1: Na Sanun East Appraisal
- L44-C: Wichian Buri Appraisal
- L44-V: Volcanics Exploration
- L44-W: Bo Rang Exploration
- L44-R: Volcanics Exploration
- L44-E: Si Thep Exploration
- * Note approximate locations only

- 2006 3D Seismic 245 km²
- 2007 3D Seismic 120 km²



2007/8 PROGRAMME Forward programme



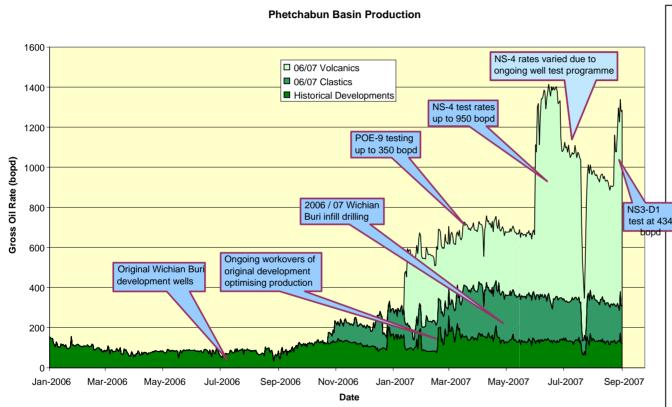
Phase 2 Drilling Final wells

- Previous slides outline anticipated first half of programme
- Appraisal/exploration programme will go through to mid 2008
- Completion of around 16 wells envisaged
- Ongoing review of results will determine:
 - Production license extent
 - Development programme
 - Development wells
- Anticipate further 20 wells to be drilled through 2008
- Oil Field
- New discoveries
- Prospects
- 2006 3D Seismic 245 km²
- 2007 3D Seismic 100 km²



2007/8 PROGRAMME Impact

Gross Production Rate - Carnaryon 40%



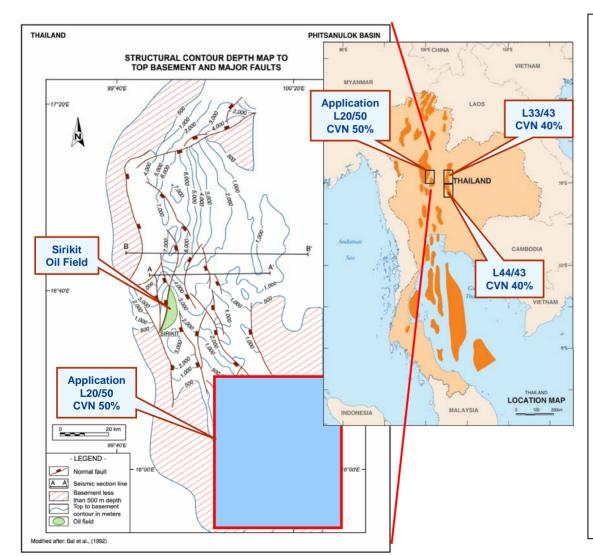
Current production rate around 1,400 bopd (560 bopd net to CVN); well test programme still ongoing; further 3 wells to be tested in next 2-3 weeks; final development depending on well test results

- Sept 2006 around 100 bopd
- Workover original wells
 - Add 50 bopd
- Phase 1 drilling success
 - 200 bopd from sandstone
 - 300 bopd volcanics (POE-9)
- Phase 2 success to date has added two volcanic production well
 - NS-4 at 300 bopd
 - NS-3D1 at 434 bopd
- Sept 2007 around 1400 bopd
- Phase 2 has potential to add further production this year:
 - L44-G lost circulation in volcanics - test in 2 weeks
 - L44G-D1 and L44-H drilling potential tests in 2-3 weeks
- 2008 potential ?
 - Continuous drilling through 2007/2008



NEW PERMIT APPLICATION

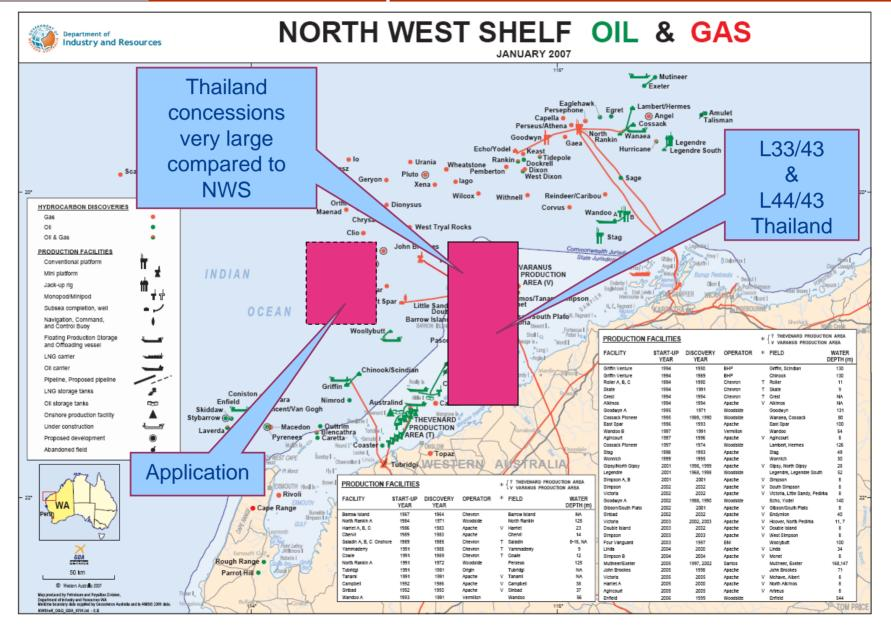
GROWTH POTENTIAL IN THAILAND



- Applied for a new concession 50% onshore Thailand
- Sole bidding group
- CVN Operator
- Southeast and on trend of large Sirikit Oil Field
- Sirikit produced over 150 million barrels and still producing 20,000bopd
- West of existing concessions
- Existing infrastructure allows quick tie-in
- Potential to add more oil reserves in 2-3 yrs
- Very similar geology to the Phetchabun Basin

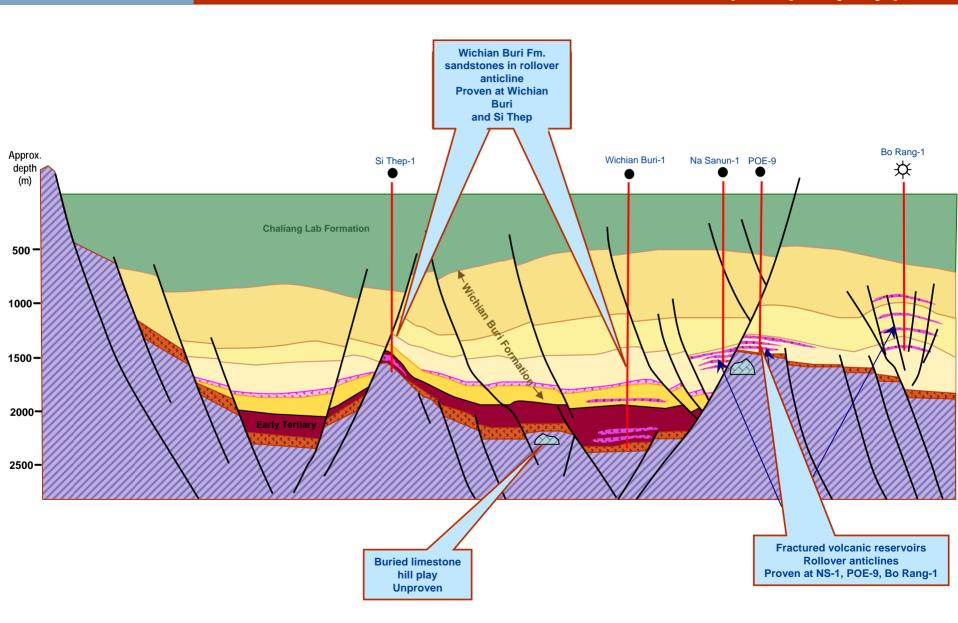


THAILAND - LARGE PERMITS compared to NWS Western Australia





PHETCHABUN BASIN Multiple play types





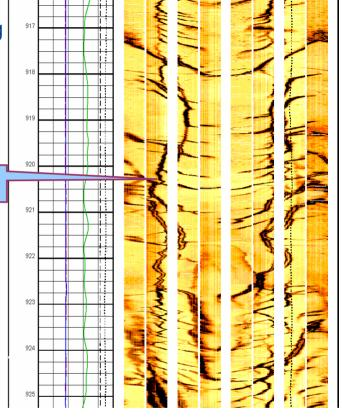
EXTENSIVE FRACTURE SYSTEMS

Fractures



- Drilling fluid/mud disappears into fractures
- Little mud returns on flow testing
- Indicates extensive fracture system
- Very large fractures present
 - Drill bit dropped 1 metre on NS3-D1
 - Lost 132 barrels/hour on L44-G
 - Lost 138 barrels/hour on NS3-D1
 - Lost 17 barrels/hour on current well L44G-D1
 - Shallower volcanics another play?
 - These are significant losses while drilling
 - Indicates large scale of fractures

 Results from POE-9 & NS-4 demonstrate that these fractured volcanics can produce significant, extended flow rates, with POE-9 & NS-4 producing at a peak of 560 & 950 respectively and with continued stable production

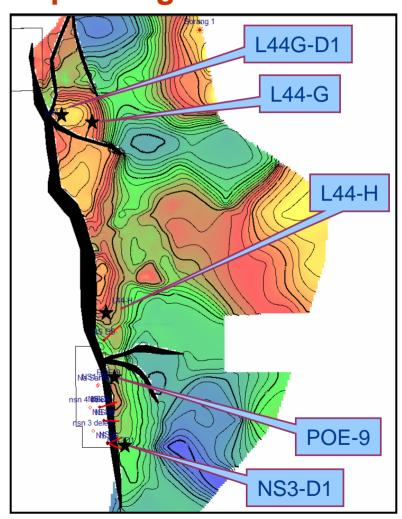




NA SANUN EAST OIL FIELD Significant structure

Reserve Increase Impending

- Reserves are yet to be calculated for fractured volcanic play
 - No core data yet cutting core on current well L44-H
 - No oil water contact significant column
- Na Sanun East structure
 - 8 kms long 1.8 kms wide
 - POE-9 shows minimal production
 decline after ~ 8 months of production
 - Deeper volcanics not yet tested





POISED FOR MORE SUCCESS

- Extensive drill programme 15 wells already drilled 2006/2007
- 2 rigs + workover rig on long term contracts at least 30 more wells planned 2007/2008
- Lots of structures to drill concessions cover ~ 8,000 sq kms
- Proven oily system
- Established play concepts Lacustrine sands + Fractured volcanics
- Good reservoirs fractured volcanics
- Production steadily increasing 1400 bopd
- Moderate risk volcanics 3 out of 6 successful on production
- Cost effective operations Operating cost ~US\$10/bbl → reducing with flow additions
- Good fiscal regime 5% royalty + 50% tax